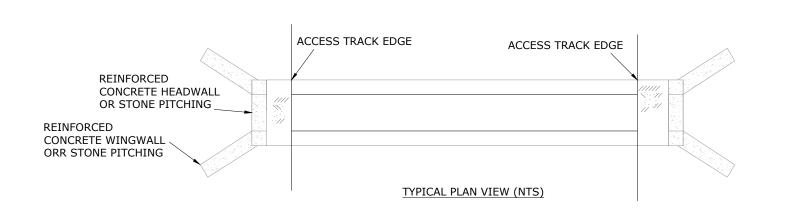
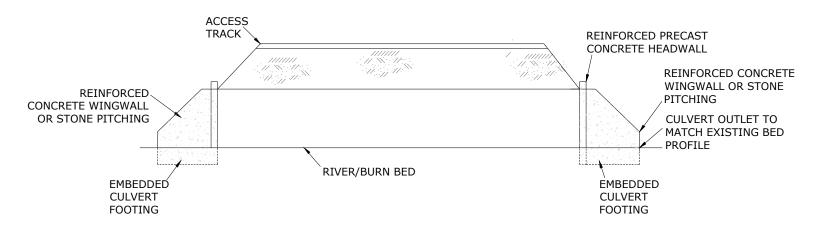
Figure 3.10: Typical Culvert

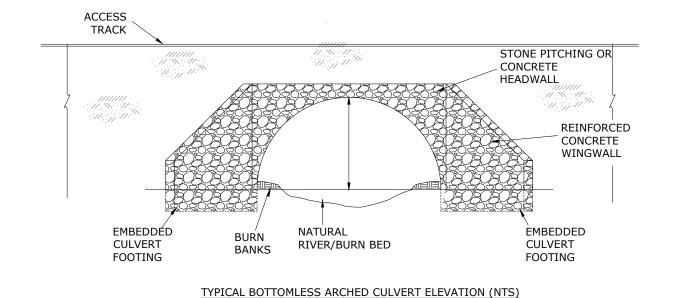
## **INFINERGY**

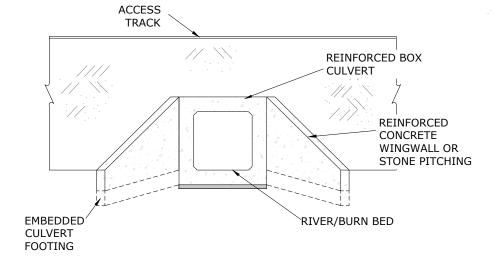
Legend:





TYPICAL CROSS SECTION THROUGH CULVERT (NTS)





TYPICAL BOX CULVERT ELEVATION (NTS)

Typical Culvert Figure 3.10

Project:

Lochluichart Wind Farm Extension II

Source: © Crown copyright and database rights 2018. Ordnance Survey 0100031673

Client:

Infinergy

Drawn by: Checked: Date: Figure: 3.10 December 2018 Revision No: Scale:

**INFINERGY** 

NTS